

## **User Manual**

## **Upload and View Functionality for DRCC Officials**

This document attempts to describe the operational aspects of the application with a view to assist all those DRCC officials who will be using the software. The document provides step-wise instructions for handling various aspects of the application with visual screens for easy and better understanding. It also describes the error messages encountered while working with the application with appropriate action/remedial actions required.

Following objectives will be achieved by DRCC officials by accessing the Web Based Application MNSSBY for all the three schemes :

- Department Login
- First level verification by Multi Purpose Assistant (MPA) : Capture, Upload and View Documents
- Second level verification by Assistant Manager(AM) : View Documents
- Final approval by DPO : View Documents

# MPA Screen: Upload/Capture/View Functionality

The minimum system requirements for accessing the website are:

- 1. Internet Explorer-11.0
- 2. Intranet Connection



The MPA (Multi Purpose Assistant) opens the web site of the application <u>www.7nishchay-</u> <u>yuvaupmission.bihar.gov.in</u> and performs the following actions.

1. Open the Web site and Click on the Link Department Login.





2. MPA needs to enter the credential in the Login page.

### MPA is required to enter :

- User type
- Login Id
- Password



मुख पृष्ठ

शिक्षा विभाग,योजना एवं विकास एवं श्रम संसाधन विभाग बिहार स्टुडेन्ट क्रेडिट कार्ड / स्वयं सहायता भत्ता / कुशल युवा कार्यक्रम आवेदन की स्थिति दिशा निर्देश पूछे जने याते प्रश्न आवेदन केवे करे सुझाव एवं विकायत संपर्क करे





## 3. MPA clicks on Monthly Received Applications and clicks View. MPA view the following options :

- Pending Applications
- Applications reverted by AM

## MPA clicks on the link --> Pending Applications

बिहार	Application for MNSSB		ment, Government of	fBihar		
нс 85	DME MASTER OPERATION P	RINT PDF CHANGE PASS	Word Logout PASECEIIM CHAMPARAN		17:00	Self Help Allowance
86	CM7RSHA102016000015057	RAJESH	PASHCHIM CHAMPARAN		17:00	Self Help Allowance
87	CM7RSHA102016000013037	Md	PASHCHIM CHAMPARAN		10:30	Self Help Allowance
37 88	CM7RSHA102016000004972	PAPPU	PASHCHIM CHAMPARAN		09:00	Self Help Allowance
39	CM7RSHA102016000015312	SUNIL	PASHCHIM CHAMPARAN		10:30	Self Help Allowance
90	CM7RSHA102016000015390	SANJEEV	PASHCHIM CHAMPARAN		10:30	Self Help Allowance
91	CM7RSHA102016000015451	ABHINIT	PASHCHIM CHAMPARAN		12:00	Self Help Allowance
)2	CM7RSHA102016000016283	CHANDAN	PASHCHIM CHAMPARAN		14:00	Self Help Allowance
93	CM7RSHA102016000016436	RUPAK	PASHCHIM CHAMPARAN	2016-10-28	14:00	Self Help Allowance
94	CM7RSHA102016000010201	RAVI	PASHCHIM CHAMPARAN	2016-10-29	12:00	Self Help Allowance
95	CM7RSHA102016000016838	MANOJ	PASHCHIM CHAMPARAN	2016-10-29	09:00	Self Help Allowance
96	CM7RSHA102016000016872	KUNDAN	PASHCHIM CHAMPARAN	2016-10-29	10:30	Self Help Allowance
97	CM7RSHA102016000017220	CHANDAN	PASHCHIM CHAMPARAN	2016-10-29	10:30	Self Help Allowance
98	CM7RSHA102016000017302	PRIYESH	PASHCHIM CHAMPARAN	2016-10-29	10:30	Self Help Allowance
99	CM7RSHA102016000017659	KHUSHBOO	PASHCHIM CHAMPARAN	2016-10-29	12:00	Self Help Allowance
00	CM7RSHA102016000018275	raj	PASHCHIM CHAMPARAN	2016-10-29	14:00	Self Help Allowance
101	CM7RSHA102016000018395	DEEPAK	PASHCHIM CHAMPARAN	2016-10-29	14:00	Self Help Allowance
02	CM7RSHA102016000002427	BAIDYANATH	PASHCHIM CHAMPARAN	2016-11-02	17:00	Self Help Allowance
103	CM7RSHA102016000018979	BRIJESH	PASHCHIM CHAMPARAN	2016-11-02	09:00	Self Help Allowance



4. MPA clicks on the Registration Id to open the Application Form

# New Attachment Section of MPA screen:

• MPA clicks on the Button -- Capture Photo to capture the photo of the applicant

बिहार सरक	Applicati	ning and D on for MNSS		ent Departmen /KYP	t, Governr	nent of B	ihar	-
HOME	MASTER	OPERATION	PRINT PDF	CHANGE PASSWORD	LEARNING	SUPPORT	LOGOUT	
						2		3
	Regi	istration Details			Education 8	Training Details	3	Attachments
	0							
Aadh	ar Verficati	ion						
AADHA	R Verification		adhaar	Validate Refresh Click Refresh button	o check Aadhaar i	s verified succes	sfully or not.	
Attac	hments							
Capture	e Photo*		Capture	e Photo				
Feed	back*							
Appli	cation recomm	ended for approva	ıl					
OExce	ptions found							
ORequ TO KYF		Scheme From SHA	l.					
🗆 l have ver	ified following	field Name, Date o	of Birth, Bank ac	ccount, Intermediate from	Bihar, Resident o	of Bihar.		



4. System displays the screen to capture the photo of the applicant. Click the option "Run this time" to proceed.

	Planning and Development Department, Government of Bihar Application for MNSSBY/BSCC/KYP	25)	
Capture Tak	इत सरकार		
	Select Photo Upload/Reject Select Image Reject Photo Upload Upload		
	Applet Loading, Please wait		
	Image: Second	Run this time 🗙	



5. System will automatically connect to the Device(Camera) with the application to capture the photo of the applicant. Or, User can Click on 'Select Image' option to select the image from a specific location.

*Capture Photo : Capture Photo option is given to connect the camera directly with the application.Once the photo is captured, MPA can upload the photo of the applicant.* 

ile Edit View Favorites	🥖 SHA	🙆 HTTP 404 Not F	Found 🥖 Capture	×		
	बिहार सरकार	Planning and Development Application for MNSSBY/BSCC/KY	Department, Government P	t of Bihar	95	
apture						
	Select Ph	lect Image Upload/Reject Reject Photo Upload				
Error. Click for details			Viewer			
				II.		
MNSSBY	e sha	HTTP 404 N	lot Found 🦉 Capture	× 📑		
e Edit View Favorite						
	थिहार सरकार	Planning and Developme Application for MNSSBY/BSCC/		ient of Bihar	6	
Capture	Select I	Photo Upload/Reject select Image Upload Upload				
			🙆 Оре	in	×	
Error. Click for details			Viewer	n: Pictures		
				mera Roll	1260269_Upload Applica	
				oto_update	1294976_Upload Xth Pas	
				ved Pictures	1350657_Upload Xth Pas	
				-01-2000.PNG	1371706_Upload Xth Pas:	
				24574.PNG	1478610.PNG	
			•			
			Tile <u>N</u> a	me: 01-01-2000.PNG		
			Tile <u>N</u> a			
			Tile <u>N</u> a	me: 01-01-2000.PNG		
			Tile <u>N</u> a	me: 01-01-2000.PNG		
			Tile <u>N</u> a	me: 01-01-2000.PNG		
			Tile <u>N</u> a	me: 01-01-2000.PNG		
			Tile <u>N</u> a	me: 01-01-2000.PNG		
			Tile <u>N</u> a	me: 01-01-2000.PNG		
			Tile <u>N</u> a	me: 01-01-2000.PNG		



6. After clicking on "Upload" button, System displays the message "Document uploaded successfully".

$\sim \sim \sim$		and the second se				
🥑 SHA	Capture	×				
File Edit View Favorites	Tools Help					
		and Development Dep for MNSSBY/BSCC/KYP	artment, Government of Biha	r	65	
Capture						
	Select Photo	Upload/Reject				
	Select Image	Reject Photo				
		Upload				
			1.4			
Error. Click for details			Message from webpage	×		
			Document uploaded successfully			
			OK		=	
				A CONTRACTOR OF		
				The second se		
			Part Board		-	

• System will show a Green Color tick mark if the photo is uploaded successfully.

र्षित सरकार	Planning and Development Department, Government of Bihar Application for MNSSBY/BSCC/KYP	
Scan		
Document Type	Scan Upload/Reject	
1. Upload Abasiya Praman patra *	Select Scanner Scan Select Document Reject Batch Upload	
2. Upload Applicant Photo * 🥝		
3. Upload Aadhar Card *	Applet Loading, Please wait	
4. Upload Xth Passing Certificate *		~
5. Upload XIIth Passing Certificate *		
6. Upload Copy of Bank Statement/Pass book *		
7. SLC/CLC Certificate *		
8. SelfDeclaration *		
		~
< >		

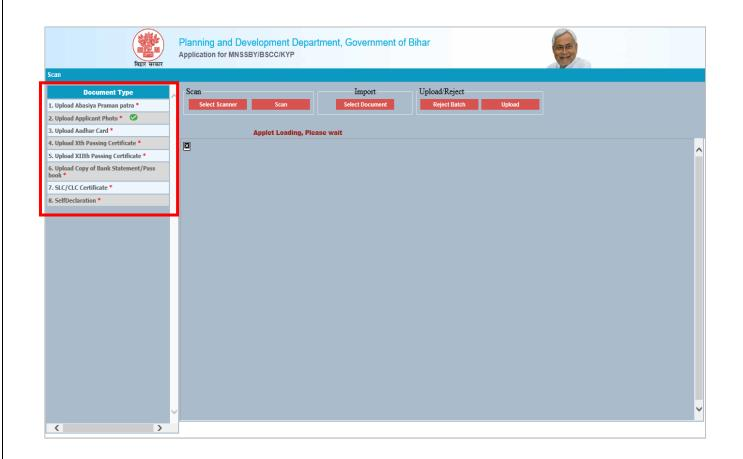


7. MPA needs to click on the button - **Upload Documents** to upload all the documents of the applicant.

AADHAR Verification adhaar/Validate   Click Refresh button to check Aadhaar is verified successfully or not.     Attachments   Capture Photo*     Capture Photo*     Capture Photo*     Capture Photo     Feedback*     @Application recommended for approval   ©Kaceptions found     @Request to Change Scheme From SHA	HOME MASTER OPERATION Registration Details	PRINT PDF CHANGE PASSWOF	D LEARNING SUPPORT LOGOUT Education & Training Details	Attachments
Capture Photo  Capture Photo  Capture Photo  Capture Photo  Capture Photo  Capture Photo  Reedback  Attachments  Reedback  Reedbac	Aadhar Verfication			
Capture Photo	AADHAR Verification			
Feedback*	Attachments			
©Application recommended for approval Exceptions found Request to Change Scheme From SHA TO KYP ave verified following field Name, Date of Birth, Bank account, Intermediate from Bihar, Resident of Bihar.	Capture Photo*	Capture Photo		
©Application recommended for approval Exceptions found Request to Change Scheme From SHA TO KYP ave verified following field Name, Date of Birth, Bank account, Intermediate from Bihar, Resident of Bihar.				
©Application recommended for approval Exceptions found Request to Change Scheme From SHA TO KYP ave verified following field Name, Date of Birth, Bank account, Intermediate from Bihar, Resident of Bihar.				
©Application recommended for approval Exceptions found Request to Change Scheme From SHA TO KYP ave verified following field Name, Date of Birth, Bank account, Intermediate from Bihar, Resident of Bihar.				
OExceptions found ORequest to Change Scheme From SHA TO KYP ave verified following field Name, Date of Birth, Bank account, Intermediate from Bihar, Resident of Bihar.	Feedback*			
ORequest to Change Scheme From SHA TO KYP ave verified following field Name, Date of Birth, Bank account, Intermediate from Bihar, Resident of Bihar.	Application recommended for approva	I		
TO KYP nave verified following field Name, Date of Birth, Bank account, Intermediate from Bihar, Resident of Bihar.	OExceptions found			
	ORequest to Change Scheme From SHA TO KYP	L Contraction of the second		
Submit         Upload Documents         Close	I have verified following field Name, Date of	f Birth, Bank account, Intermediate fro	om Bihar, Resident of Bihar.	
		Submit Upload I	Documents View Documents Close	



8. System will display all the names of the required documents which are to be uploaded :





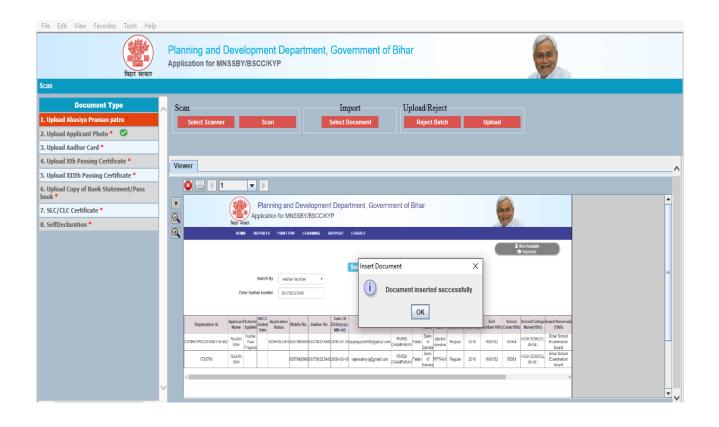
### 9. MPA Clicks on Upload Abasiya Praman patra or any other document to upload.

• Clicking on **Select Document**, system will allow to select the document from a specific location.

िल्ला संस्कार बिहार सरकार	Planning and Development Department, Government of Bihar Application for MNSSBY/BSCC/KYP
Scan	
Document Type	Scan Import Upload/Reject
1. Upload Abasiya Praman patra	Select Scanner Scan Select Document Reject Batch Upload
2. Upload Applicant Photo * 🥥	
3. Upload Aadhar Card *	
4. Upload Xth Passing Certificate *	Viewer 🗟 Open 🗙
5. Upload XIIth Passing Certificate *	
6. Upload Copy of Bank Statement/Pass book *	
7. SLC/CLC Certificate *	DOCSEP_mpa1.kati@gmail.com_20180215_182400.btd
8. SelfDeclaration *	Image: Construction of the second
< >	~



10. Once the document will be selected , system will display the message "Document Inserted successfully".





## 11. On clicking "Upload" button, system displays a message "Document uploaded successfully."

In case the document size exceeds 300 kb then the a message will be displayed "Document size exceeds limitation of 300kb".

⊘ M N S S B Y	Waiting for 192.168.35.105 × 1
File Edit View Favorites Tools Help	
(सहार सरकार	Planning and Development Department, Government of Bihar Application for MNSSBY/BSCC/KYP
Scan	
Document Type  1. Upload Abasiya Praman patra  2. Upload Applicant Photo *  3. Upload Adhar Card *	Scan     Import       Select Scanner     Scan       Select Scanner     Select Document
4. Upload Xth Passing Certificate *	Viewer Message from webpage X
S. Upload XIIth Passing Certificate * 6. Upload Copy of Bank Statement/Pass book * 7. SLC/CLC Certificate * 8. SelfDeclaration *	Sector     Document uploaded successfully !       Sector     Barrishing       S



### 12. System will highlight the uploaded document by Green tick mark.

• In case the User uploaded incorrect document, user can re-click the same document type; System will display a message "Do you want to append or replace the existing document".

विहार सरकार	Planning and Development Department, Government of Bihar Application for MNSSBY/BSCC/KYP
Scan	
Document Type	Scan Import Upload/Reject Append/Replace Close
1. Upload Abasiya Praman patra 👘 🥯	Select Scanner Scan Select Document Reject Batch Do you want to Append or Replace existing document ?
2. Upload Applicant Photo * 🥝	
3. Upload Aadhar Card *	Prease wait Upload is in Process.
4. Upload Xth Passing Certificate *	Viewer
5. Upload XIIth Passing Certificate *	
6. Upload Copy of Bank Statement/Pass book *	
7. SLC/CLC Certificate *	🖕 🖕 🕫 📱 PLANNING & DEVELOPMENT DEPARTMENT GOVERNMENT OF BIHAR [M]   https://www.7nishchay.yvraupmission.bihar.gov/in/scared/screen?wsicomegetUserLogi. 0, 🛠 💷 📱 兽 🖮 🗄
8. SelfDeclaration *	Hit Apps D Welcome b BUMAN      Gui Deak Z Zankoa Web Clorets D M NSSBY D MtSSBY D MtSSB
< >	



## 12. On selection of append, System displays a message "Document appended successfully".

fagre erant	Planning and Development Department, Government of Bihar Application for MNSSBY/BSCC/KYP
Scan	
Document Type         1. Upload Abasiya Praman patra         2. Upload Applicant Photo *         3. Upload Applicant Photo *         4. Upload Adhar Card *         4. Upload Ath Passing Certificate *         5. Upload Copy of Bank Statement/Pass         book *         7. SLC/CLC Certificate *         8. SelfDeclaration *	Scan Import Upload/Reject Select Jocument Beject Batch Upload Please Wait Upload is in Process.



13. System will allow to proceed , once all the mandatory documents are uploaded.

#### Upload Applicant Photo :

- If the MPA does not capture the photo from the camera, then MPA can select the photo of the applicant from a specific location by clicking "Upload applicant Photo"
- Scan Option : In case the Camera of the center is out of order and MPA has to scan the photo of the applicant , then MPA can use Scan option to upload the photo.
- Import Option : Pre-captured photo or Pre-scanned photo can be imported and uploaded from the Import option.
- If MPA already captured the photo of the applicant by Capture photo option then he/she does not need to click "Upload applicant photo" in this page, system will allow to proceed.
- MPA can also replace the photo of the applicant by Clicking Upload Applicant photo and photo can be replaced successfully.

िल्हार सरकार	Planning and Development Department, Government of Bihar Application for MNSSBY/BSCC/KYP
Scan	
Document Type 1. Upload Abasiya Praman patra *	Scan Import Upload Reject Select Scamer Scan Select Document Upload - Upload
< >	



14. If MPA will try to Submit the application without uploading all the documents; System will display the name of the documents in red color which are not uploaded and will request to upload the same. System will not allow to submit the application.

HOME MASTER	OPERATION PRI	NT PDF CHANGE PAS	SWORD LEARNING	SUPPORT	LOGOUT	
AADHAR Verification			efresh h button to check Aadhaar	is verified success	sfully or not.	
Attachments						
Capture Photo*		Capture Photo Kindly	upload the photo.			
Kindly upload the ava	siya praman patra.					
Kindly upload the Xth	certificate.					
Kindly upload the XIIth	o certificate.					
Kindly upload the aad	haar.					
Kindly upload the SLC	/CLC certificate.					
Kindly upload the pase	sbook.					
Kindly upload the Self	Declaration.					
Feedback*						
Application recomm	ended for approval					
OExceptions found						
OBequest to Change	Scheme From SHA					



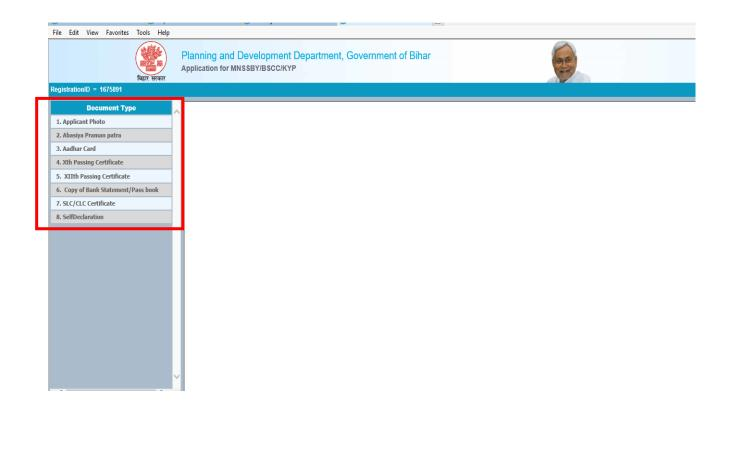
## 15. MPA can view all the uploaded documents by Clicking "View Documents"

• View documents is not mandatory for MPA

बिहार सरकार	Applicatio	ning and D		ent Departme ′KYP	nt, Governi	ment of B	ihar	
HOME	MASTER	OPERATION	PRINT PDF	CHANGE PASSWOR		SUPPORT	LOGOUT	
	Regis	stration Details			Education	& Training Details	5	Attachments
Aadha	r Verficatio	on						
ΔΔΩΗΔΕ	R Verification							
7010101	, internet and internet an		adhaar		n to check Aadhaar	is verified succes	sfully or not.	
							· · · · · ·	
Attach	nments							
Capture	Photo*		Capture	e Photo				
Feedb	ack*							
		ended for approve	al					
	tions found							
OReque TO KYP	st to Change S	icheme From SH/	4					
I have verif	fied following f	ield Name, Date o	of Birth, Bank ac	ccount, Intermediate fro	m Bihar, Resident	of Bihar.		
				Submit Upload E	ocuments Vie	w Documents	Close	



16. Clicking on View Documents option, System will display the list of uploaded documents to view.





## 17. Clicking on the Document type, System will display the uploaded document.

fagre Reart		g and Develop on for MNSSBY/B		epartmer	nt, Govern	ment of	Bihar			25	6			
RegistrationID = 1512721	Abasiya Pra	iman patra : Page No	.1 <b>∨</b>											
Document Type		Is	वहार सरकार											
1. Applicant Photo	$\sim$		HOME	REPORTS	PRINT PDF	LEARNI	IG SUPPO	RT LO	GOUT					^
2. Abasiya Praman patra														-
3. Aadhar Card										4.11				
								Sea	arch Applicant's D	etail				
4. Xth Passing Certificate				Search By	Registrati	on Id	*							
5. XIIth Passing Certificate														
6. Copy of Bank Statement/Pass book			Enter R	legistration Id	601874									- 11
7. SLC/CLC Certificate														
8. SelfDeclaration									SEARCH					
	F	Registration Id		pplied Date Bihar 2017-0	d Status	Mobile No.		Date Of Birth(yyyy- MM-dd)	- Email Id	District BI	ock Bank Name State	Name	Exam Type(10th)	Pass Year(1
	CM7RB5	SCC032017000601874	kumar (	Credit 03	BY 6.0 DPO(Edn)	7251862833	908265576439- R	1998-03-11	500056158@stu.upes.ac.i	n PURNIA Bann	nankhi Bank of India	banmankh		201
	Applica	ant history												٦
			ated By		Updated	Date				atus				
		Kumar Abhishek Kumar Abhishek			7-07-27 7-07-27		AM Forward Rejected By		eject by TPA					null
		Kumar Abhishek			7-07-27		PENDING F		BY AM					null
		Ajit Kumar jha			7-06-03				PROVAL BY MPA					null
		NA		2017	7-03-14		SCHEDULE	D						null



# 18. Once the MPA clicks on Submit button, System will display a successful message of submission "Application submitted for further evaluation".

HOME	MASTER	OPERATION	PRINT PDF	CHANGE PASSWORD	LEARNING	SUPPORT	LOGOUT	<b>≜ ANSHU KUM</b> ≜ Multi Purpose As	
egistration For	n								
blication Submitte	ed For Furth	ner Evaluation							
					Close				



#### 19. AM and DPO Screen to View Documents

- View Option is mandatory for AM at DRCC . AM has to view each document to verify.
- AM needs to click on the Button --> View Documents to view the uploaded documents.
- DPO will also get an option --> View Documents to view all the uploaded documents.

HOME MAS Bihar	TER OPERATION	REPORTS	PRINT PDF CHANGE PASSWORD PASHCHIM CHAMPARAN	LEARNING SUP	PORT LOGOUT Madhubani	~
Panchayat*			Village Name*		Post Office*	
MATHUA		~	BAGAHWA		MADHUBANI	
			Pincode *			
			8888888			
Residential A	ddress ( <b>●</b> Rural →	OUrban) 🔲 (	Tick if same as Permanent)			
State*			District*		Block/Nagar Nigam/Nagar Parishad*	
Bihar		~	PASHCHIM CHAMPARAN	~	Madhubani	~
Panchayat*			Village Name*		Post Office*	
MATHUA		~	BAGAHWA		MADHUBANI	
			Pincode *			
			845404			
Attachments						
	·		View Documents	Next		
lote : * represents ma	andatory field					



20. System will display the List of uploaded documents. Clicking on the Document type, uploaded document will be displayed successfully.

File Edit View Favorites Tools He		
	Planning and Development Department, Government of Bihar	(se)
	Application for MNSSBY/BSCC/KYP	
बिहार सरकार RegistrationID = 1675891	<i>.</i>	
Document Type		
1. Applicant Photo		
2. Abasiya Praman patra		
3. Aadhar Card		
4. Xth Passing Certificate 5. XIIth Passing Certificate		
6. Copy of Bank Statement/Pass book 7. SLC/CLC Certificate		
8. SelfDeclaration		
	~	
िक्स सामार बिहार सरकार	Planning and Development Department, Government of Bihar Application for MNSSBY/BSCC/KYP	6
RegistrationID = 1599733	Planning and Development Department, Government of Bihar Application for MNSSBY/BSCC/KYP Applicant Photo : Page No.	6
Document Type	Application for MNSSBY/BSCC/KYP	
Document Type 1. Applicant Photo	Application for MNSSBY/BSCC/KYP	
Document Type  1. Applicant Photo  2. Aadhar Card	Application for MNSSBY/BSCC/KYP	
Document Type  1. Applicant Photo  2. Aadhar Card  3. Abasiya Praman patra	Application for MNSSBY/BSCC/KYP	
Document Type  1. Applicant Photo  2. Aadhar Card  3. Abasiya Praman patra  4. Xth Passing Certificate	Application for MNSSBY/BSCC/KYP	
Document Type  1. Applicant Photo 2. Andhar Card 3. Abasiya Praman patra 4. Xth Passing Certificate 5. XIIth Passing Certificate	Application for MNSSBY/BSCC/KYP	
Document Type  1. Applicant Photo  2. Aadhar Card  3. Abasiya Praman patra  4. Xth Passing Certificate	Application for MNSSBY/BSCC/KYP	
Document Type  1. Applicant Photo  2. Andhar Card  3. Abasing Praman patra  4. Xth Passing Certificate  5. XIIth Passing Certificate  6. Copy of Bank Statement/Pass book	Application for MNSSBY/BSCC/KYP	
Document Type  1. Applicant Photo  2. Andhar Card  3. Abasiya Praman patra  4. Xth Passing Certificate  5. X11th Passing Certificate  6. Copy of Bank Statement/Pass book  7. SLC/CLC Certificate	Application for MNSSBY/BSCC/KYP	
Document Type  1. Applicant Photo  2. Andhar Card  3. Abasiya Praman patra  4. Xth Passing Certificate  5. X11th Passing Certificate  6. Copy of Bank Statement/Pass book  7. SLC/CLC Certificate	Application for MNSSBY/BSCC/KYP	
Document Type  1. Applicant Photo  2. Andhar Card  3. Abasiya Praman patra  4. Xth Passing Certificate  5. X11th Passing Certificate  6. Copy of Bank Statement/Pass book  7. SLC/CLC Certificate	Application for MNSSBY/BSCC/KYP	
Document Type  Applicant Photo  Addate Card  Addate Card  Asbasiya Praman patra  Asth Passing Certificate  Copy of Bank Statement/Pass book  S.SLC/LLC Certificate	Application for MNSSBY/BSCC/KYP	
Document Type  Applicant Photo  Addate Card  Addate Card  Asbasiya Praman patra  Asth Passing Certificate  Copy of Bank Statement/Pass book  S.SLC/LLC Certificate	Application for MNSSBY/BSCC/KYP	
Document Type  Applicant Photo  Addate Card  Addate Card  Asbasiya Praman patra  Asth Passing Certificate  Copy of Bank Statement/Pass book  S.SLC/LLC Certificate	Application for MNSSBY/BSCC/KYP	
Document Type  Applicant Photo  Addate Card  Addate Card  Asbasiya Praman patra  Asth Passing Certificate  Copy of Bank Statement/Pass book  S.SLC/LLC Certificate	Application for MNSSBY/BSCC/KYP	
Document Type  Applicant Photo  Addate Card  Addate Card  Asbasiya Praman patra  Asth Passing Certificate  Copy of Bank Statement/Pass book  S.SLC/LLC Certificate	Application for MNSSBY/BSCC/KYP	
Document Type  Applicant Photo  Addate Card  Addate Card  Asbasiya Praman patra  Asth Passing Certificate  Copy of Bank Statement/Pass book  S.SLC/LLC Certificate	Application for MNSSBY/BSCC/KYP	
Document Type  Applicant Photo  Addate Card  Addate Card  Asbasiya Praman patra  Asth Passing Certificate  Copy of Bank Statement/Pass book  S.SLC/LLC Certificate	Application for MNSSBY/BSCC/KYP	
Document Type  1. Applicant Photo  2. Andhar Card  3. Abasiya Praman patra  4. Xth Passing Certificate  5. X11th Passing Certificate  6. Copy of Bank Statement/Pass book  7. SLC/CLC Certificate	Application for MNSSBY/BSCC/KYP	
Document Type  1. Applicant Photo  2. Andhar Card  3. Abasiya Praman patra  4. Xth Passing Certificate  5. X11th Passing Certificate  6. Copy of Bank Statement/Pass book  7. SLC/CLC Certificate	Application for MNSSBY/BSCC/KYP	
Document Type  1. Applicant Photo  2. Andhar Card  3. Abasiya Praman patra  4. Xth Passing Certificate  5. X11th Passing Certificate  6. Copy of Bank Statement/Pass book  7. SLC/CLC Certificate	Application for MNSSBY/BSCC/KYP	
Document Type  1. Applicant Photo  2. Andhar Card  3. Abasiya Praman patra  4. Xth Passing Certificate  5. X11th Passing Certificate  6. Copy of Bank Statement/Pass book  7. SLC/CLC Certificate	Application for MNSSBY/BSCC/KYP	
Document Type  Applicant Photo  Addate Card  Addate Card  Asbasiya Praman patra  Asth Passing Certificate  Copy of Bank Statement/Pass book  S.SLC/LLC Certificate	Application for MNSSBY/BSCC/KYP	
Document Type  Applicant Photo  Addate Card  Addate Card  Asbasiya Praman patra  Asth Passing Certificate  Copy of Bank Statement/Pass book  S.SLC/LLC Certificate	Application for MNSSBY/BSCC/KYP	

------